

# 08080200 BATTERY DISCONNECT SWITCHES

150A • SPST • IP65 • M10 Studs • Push to Off





## **Description**

Manual Battery Disconnect Switch features a push button for fast push to off operation in event of an emergency. Rotate knob for ON. Switch status is indicated though a window on the top of the knob

#### Features/Benefits

- 150A continuous current rating
- Push to OFF feature for emergency situations
- Highly visible bright red handle
- Status window built-in the top of the knob
- Waterproof and dustproof to IP65

#### **Dimensions**

# **Specifications**

Max Operating Voltage:24V DCMax Continuous Current:150A

Intermittent Current:1200A at 5 secOperating Temp: $-30^{\circ}C$  to  $+60^{\circ}C$ 

Ingress Protection: IP65

**Contacts:** Silver-Plated Copper

Terminals: M10

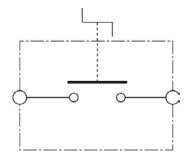
# **Applications**

- Heavy Truck
- Off-Road
- Emergency Vehicles
- Material Handling
- Mining
- Agricultural
- Marine
- Construction

#### **Web Resources**

Download 2D prints and additional technical resources at: littelfuse.com/ManualBatterySwitches

## **Electrical Diagram**



# **Ordering Information**

littelfuse.com

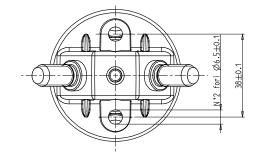
PART NUMBERS		VOLTAGE	AMPERAGE	CIRCUITRY	MOUNTING	INGRESS	NOTES
BULK	BOXED	VULIAGE	AWIPENAGE	CINCUITNY	WIOONTING	INGUESS	INU I ES
08080200	08080200-BX	12-24V DC	150A	SPST	Through-Hole	IP65	Push to off

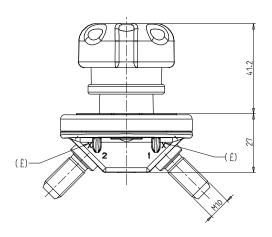
1 of 2

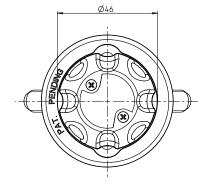


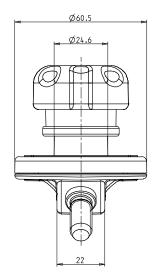
# 08080200 BATTERY DISCONNECT SWITCHES

## **Dimensions in millimeters**









38±0.1 Ø6.5

DIMA DI FORATURA